

Objectives

- Understand wireless modes of connection, including:
 - Wi-Fi
 - Bluetooth
- Explain the need for Wireless Access Points to create wireless hotspots
- Understand how encryption is used to secure data across network connections

Starter

- How are wireless technologies used by people and electronic devices today?
 - Name at least six different products they are used in





Starter

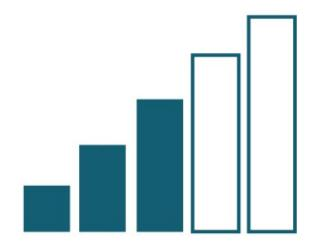
Answers

- Wi-Fi
 - Laptops, some desktops, tablets, smartphones, many IoT devices such as smart speakers and smart lights
- Bluetooth
 - Wireless headphones, connecting phones to car entertainment systems, keyboards



Wireless transmission

- Commonly uses radio waves for communication
- Susceptible to interference from objects and other nearby electronic or radio devices
 - How does your wireless signal strength vary throughout your own home or school?





Wireless NICs

 Built into every networked device capable of connecting to a wireless network

- These include:
 - PCs
 - Smart phones
 - Wireless speakers
- What does a wireless NIC connect to?





Wireless access point

- A wireless Access Point (AP) is a device that allows wireless devices to connect to a wired network using Wi-Fi
- The AP usually connects to a router via a wired network
 - Home Wi-Fi routers often combine the functions of switch, router and wireless access point in one box





802.11 standards

- 802.11b/g/n uses the 2.4GHz frequency
- 802.11a/n/ac uses the 5GHz frequency

	Advantages	Disadvantages
2.4GHz	Greater range and coverage	More interference from other devices as this is a crowded frequency
5GHz	Less crowded space with 23 non-overlapping channels with higher data transmission rates	Less able to penetrate through walls

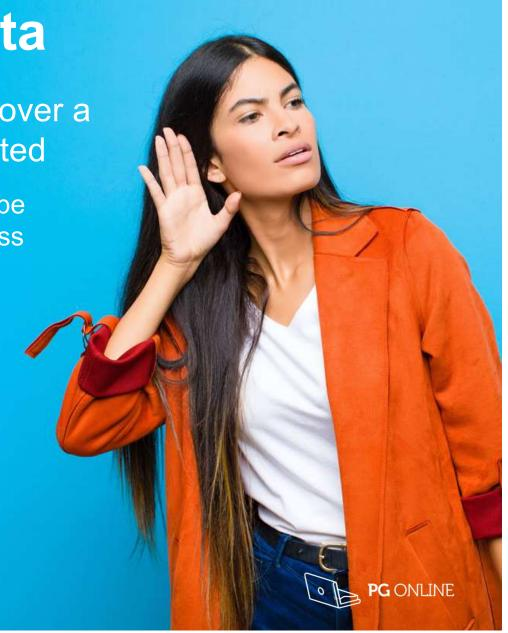


Intercepting data

 Data that is transmitted over a network can be intercepted

 Any intercepted data can be read and understood unless measures are taken to prevent it from being interpreted

 These measures are known as encryption




Worksheet 3

• Complete Task 1 on Worksheet 3



Encryption

- Encryption is the encoding of data so that it can no longer be easily understood
- A simple shift cipher might encode "Box345" as follows:





Encryption terminology

- Plaintext: the original message to be encrypted
- Ciphertext: the encrypted message
- Encryption: the process of converting plaintext into ciphertext
- Key: a sequence of numbers used to encrypt or decrypt, often data using a mathematical formula
- Encryption algorithm: the formula for encrypting the plaintext
 - Two inputs: plaintext and a secret key



Encryption techniques

- Private key (Symmetric encryption)
 - A single key is used to encrypt and decrypt a message and must be given to the recipient of your message to decrypt the data
- Public key (Asymmetric encryption)
 - Two keys are used one (public key) to encrypt and the other (private key) to decrypt data
 - This is more secure as it means that you never have to send or reveal your decryption key



Caesar shift cipher

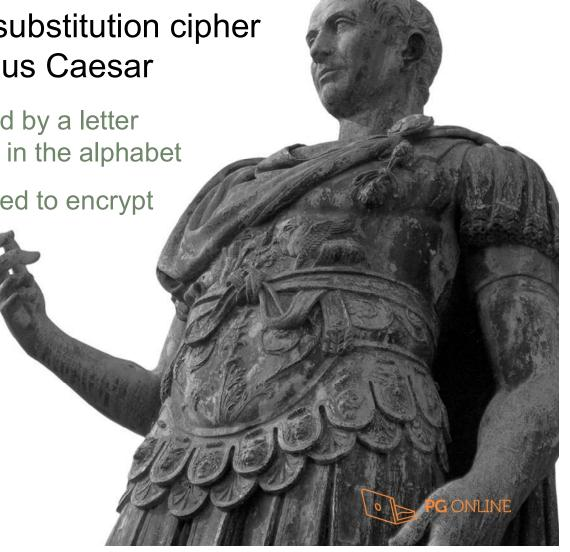
 The earliest known substitution cipher was invented by Julius Caesar

Each letter is replaced by a letter
n positions further on in the alphabet

• *n* is the key and is used to encrypt

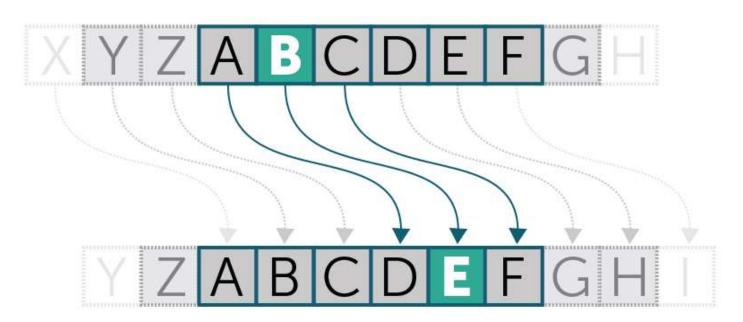
and decrypt the message

This is an example of symmetric encryption



Caesar cipher

- The Caesar cipher is most basic type of encryption and the most insecure
- Letters of the alphabet are shifted by a given number





Deciphering the code

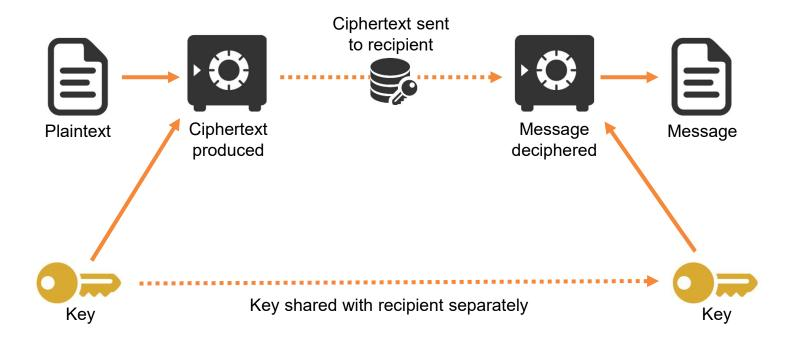
- Key = Shift \rightarrow 3
- Decode "DWWDFN DW GDZQ"

Using a different key, crack the code for 'PCRPCYR'



Symmetric encryption

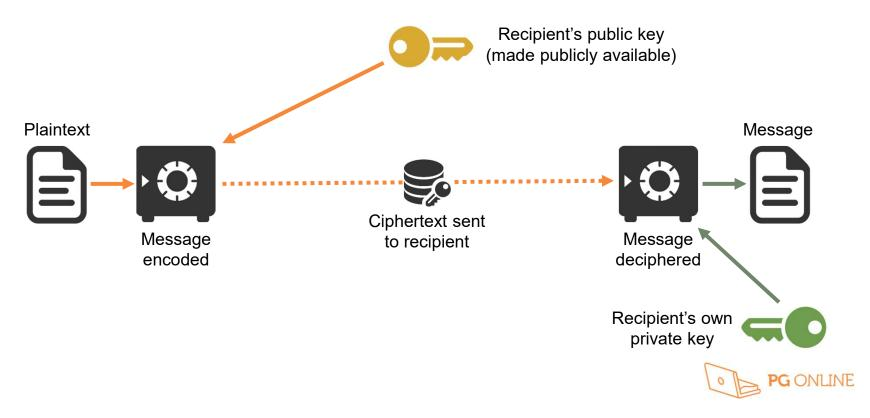
Same key used to encrypt and decrypt a message





Public key (Asymmetric) encryption

 Two keys are used: a public key known to everyone for encrypting and a private key for decrypting



Encryption in networks

- Wi-Fi is particularly vulnerable to eavesdroppers as the signal can be listened to from a distance
- Wired connections such as Ethernet and fibre optic are also vulnerable
 - What methods of encryption are used when using wireless networks?



Wireless encryption standards

- The most common wireless security standards are:
 - WEP (Wired Equivalent Privacy) and
 - WPA (Wi-Fi Protected Access)
- The WEP method of encryption is older and can be cracked in seconds
 - As such this standard should no longer be used to protect your home router
 - Instead you should use WPA or preferably the newer WPA2 encryption methods
- HTTPS should be used for websites as it encrypts data sent to and received from the site

Strong and weak encryption

- These terms are relative, but:
 - Encryption can be considered to be 'strong' when the useful lifetime of the encrypted data is less than the time taken to break the code
 - With weak encryption, the code may be broken in time to use the information, but it wouldn't be worth the effort trying



Worksheet 3

• Complete Task 2 on Worksheet 3



Plenary

- Discuss in a pair or threes how you use, or could use wireless networks and network security in your home, school and life. Make sure to use the following words at least once:
 - Wireless
 - Wi-Fi
 - Bluetooth
 - Wireless Access Point
 - Encryption

- WEP
- WPA / WPA2
- HTTPS
- Router
- Switch



Plenary

Answers

- Possible answer:
 - We use a wireless router at home. This contains a switch, router and modem all in one box. All our mobile devices connect to the wireless access point with Wi-Fi. It is encrypted with WPA2. We don't use WEP as it is insecure. Where possible we try to connect to websites using HTTPS as this makes all data transmitted secure. Our TV and soundbar are connected to the box using Ethernet cables. Bluetooth is used to connect our headphone to smartphones.



Copyright

© 2020 PG Online Limited

The contents of this unit are protected by copyright.

This unit and all the worksheets, PowerPoint presentations, teaching guides and other associated files distributed with it are supplied to you by PG Online Limited under licence and may be used and copied by you only in accordance with the terms of the licence. Except as expressly permitted by the licence, no part of the materials distributed with this unit may be used, reproduced, stored in a retrieval system, or transmitted, in any form or by any means, electronic or otherwise, without the prior written permission of PG Online Limited.

Licence agreement

This is a legal agreement between you, the end user, and PG Online Limited. This unit and all the worksheets, PowerPoint presentations, teaching guides and other associated files distributed with it is licensed, not sold, to you by PG Online Limited for use under the terms of the licence.

The materials distributed with this unit may be freely copied and used by members of a single institution on a single site only. You are not permitted to share in any way any of the materials or part of the materials with any third party, including users on another site or individuals who are members of a separate institution. You acknowledge that the materials must remain with you, the licencing institution, and no part of the materials may be transferred to another institution. You also agree not to procure, authorise, encourage, facilitate or enable any third party to reproduce these materials in whole or in part without the prior permission of PG Online Limited.

